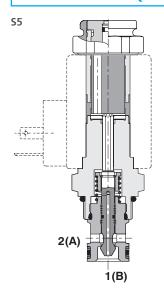


ROE3-042S5(S6) M22x1.5 • Q_{max} 25 l/min (7 GPM) • p_{max} 250 bar (3600 PSI)



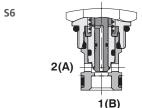
Technical Features

- > Screw-in cartridge valve with connecting thread M22x1.5
- > All ports may be fully pressurized with maximum pressure 250 bar
- > Valve closes leak-free in both flow directions
- > Precisely manufactured parts and hardened poppet
- > Normally open or normally closed version
- > Optional type of manual override
- > Coil interchangeability among ROE / RPE3-04 product line
- > The valve in standard version is zinc-coated with surface protection 240 h in NSS acc. to ISO 9227

Functional Description

2/2 screw-in cartridge poppet valve with connecting thread M22x1.5, solenoid operated, direct acting. The bi-directional valve is used for leak-free closing in both flow directions.

Model Code	S5	S6
Symbol	2(A) 1(B)	2(A) 1(B)



Technical Data

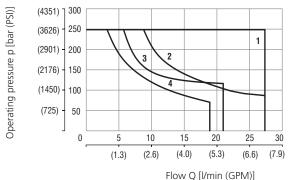
Valve size / Cartridge cavity		M22x1.5 / QG2
Max. flow	l/min (GPM)	25 (6.6)
Max. operating pressure	bar (PSI)	250 (3630)
Fluid temperature range (NBR)	°C (°F)	-30 +80 (-22 +176)
Fluid temperature range (FPM)	°C (°F)	-20 +80 (-4 +176)
Ambient temperature	°C (°F)	-20 50 (-4 122)
Supply voltage tolerance	%	AC, DC: ± 10
Max. switching frequency	1/h	15 000
Weight without coil	kg (lbs)	0.2 (0.44)

		Datasheet	Туре
General information		GI_0060	Products and operating conditions
Coil types		C_8007	C19B*
Valve bodies	In-line mounted	SB_0018	SB-QG2*
	Sandwich mounted	SB-04 (06)_0028	SB-04-QG2*
Cavity details		SMT_0019	SMT-QG2*
Spare parts		SP_8010	

Characteristics measured at $v = 32 \text{ mm}^2/\text{s}$ (156 SUS)

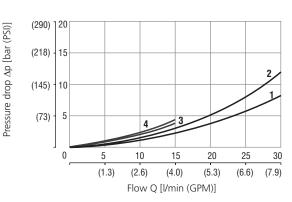
Operating limits

Operating limits for maximum hydraulic power at rated temperature and supply voltage equal to 90% nominal.



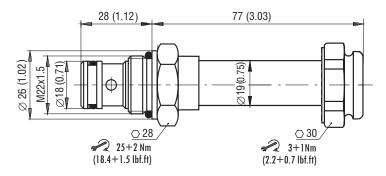
		Model	Connection
	1	S5	2→1
1	2	S5	1→2
3	3	S6	2→1
	1	\$6	1 、2

Pressure drop related to flow rate

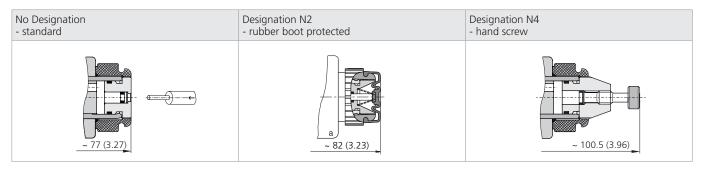


	Model	Connection
1	S5	2→1
2	S5	1→2
3	S6	2→1*
4	S6	1→2*
* flow up to 15 l/min (4 GPM)		

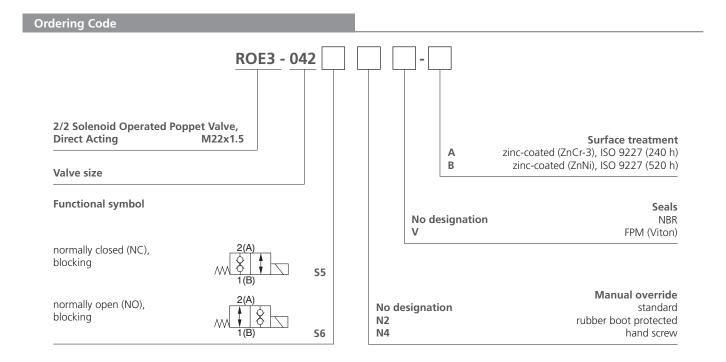




Manual Override in millimeters (inches)



In case of solenoid malfunction or power failure, the valve spool can be shifted by manual override under the condition that the pressure in the back line does not exceed 25 bar (363 PSI). For alternative manual overrides contact our technical support.



www.argo-hytos.com Page 2