### Pressure Reducing - Relieving Valve, Spool Type, Pilot Operated, Modular

3 8(2) 54(2.1

50,

37,3(1.47)

13,5(0.53)

27(1.06) 16,7(0.66

## VRN2-10/M(R)

ISO 4401-05-04-0-05

11116-581115-1118-2

3,2(0.13)

46(1.81)

ΤB

TΑ

24,6(0.97) 39,7(1.56) Ports P, A, B, T - max. Ø11.2 mm (0.44 in)

#### Size 10 (D05) • Q\_\_\_\_ 150 l/min (40 GPM) • p<sub>max</sub> 320 bar (4600 PSI)

#### **Technical Features**

- Pressure reducing relieving valve, spool type, pilot operated with mounting interface acc. to ISO 4401, DIN 24340 (CETOP 05) or in-line design >
  - Excellent stability throughout flow range with rapid response to dynamic pressure changes

RGO

A Voith Compan

- Low hysteresis, accurate pressure control and low pressure drop >
- Reverse relief protectionw >
- Wide pressure range up to 320 bar >
- High flow capacity >
- Hardened precision parts >
- Adjustable by allen key or hand screw, optionally sealable (lockwire holes) >
- In the standard version, the valve housing is phosphated for basic surface corrosion protection and as preparation for painting. Steel parts are zinc-coated for 240 h salt spray protection acc. to ISO 9227
- Enhanced surface protection for mobile sector available for the valve housing and steel parts (ISO 9227, 520 h salt spray)

This pilot operated pressure reducing valve is designed to reduce the system pressure at the consumer port. Its 3 way design provides reverse relief protection of the secondary circuit to the tank port. The pressure can be set by an adjustment screw and the valve is optionally equipped with lockwire holes for sealing. Valve bodies for vertical stacking assemblies are available with pressure reduction in ports A and P. Check valves incorporated into the valve bodies MA(B) enable the reverse flow to pass through the valve.

#### Model MA, MB

In models MA and MB, the flow enters the valve through port A1 (B1). The input pressure is reduced and routed to port A2 (B2). In model MB the reverse flow passes through a check valve. Model MP

In model MP, the pressure is reduced from port P2 to port P1. All models support the connection of a pressure gauge to port M (thread G 1/4).

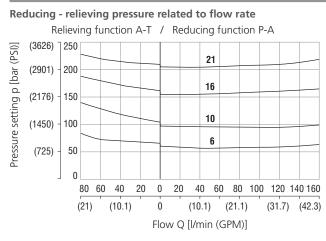
Tool	hnical	Data
lec	nnicai	Dala

Valve size / Cartridge cavity	Size 10 / K3		
Max. flow	l/min (GPM)	150 (40)	
Max. control flow	l/min (GPM)	0.65 (0.17)	
Max. operating pressure (ports P, A, B)	bar (PSI)	320 (4640)	
Max. operating pressure (port T)	bar (PSI)	160 (2320)	
Fluid temperature range (NBR)	°C (°F)	-30 +100 (-22 212)	
Fluid temperature range (FPM)	°C (°F)	-20 +120 (-4 248)	
Weight - models MA, MB		3.20 (7.05)	
- model MP	kg (Ibs)	2.85 (6.28)	
- model RA1		2.20 (4.85)	
	Datasheet	Туре	
General information	GI_0060	Products and operating conditions	
Mounting interface	SMT_0019	ISO 4401-05-04-0-05 DIN 24340 (CETOP 05)	
Spare parts	SP_8010		



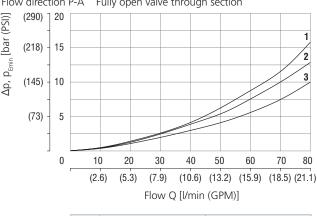
The volume flow, which is needed for control of output pressure and maintaining the adjusted value of reducing pressure, flows permanently through the pilot stage of valve.





Pressure drop related to flow rate

Flow direction P-A Fully open valve through section



	Models	Directions		
1	MA, MB	A-B, B1-B2		
2	MP	P2-P1		
3	MA, MB	A2-A1, B2-B1		

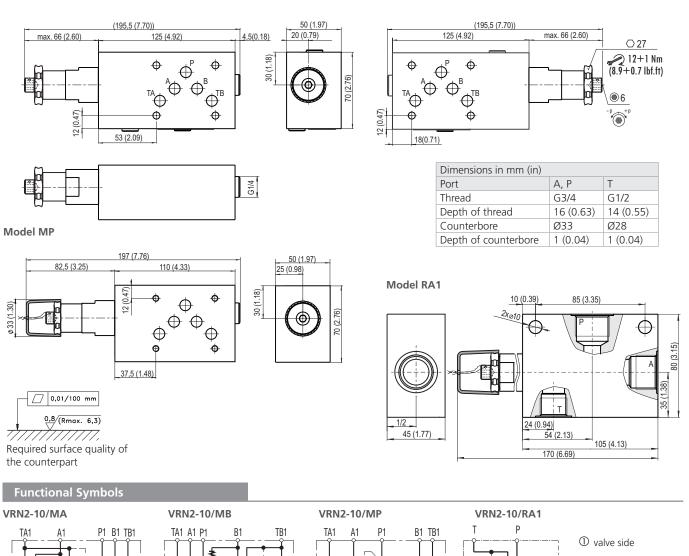
# > **Functional Description**

www.argo-hytos.com



#### Model MA

#### Model MB



**Notice:** The orientation of the symbol on the name plate corresponds with the valve function.

10176	erin	000
	GIIII	oue.

Μ

VRN2-1	0/				
Pressure reducing - relieving valve, spool type, pilot operated, modular					Surface treatment No designation standard
					A zinc-coated (ZnCr-3), ISO 9227 (240 h) zinc-coated (ZnNi), ISO 9227 (520 h)
ModelPressure reductionmodular valve, on port A2 (with by-pass check valve)modular valve, on port B2 (with by-pass check valve)	MA MB			No de V	signation Seals FPM (Viton)
modular valve, on port P1 in-line valve, three ports, thread G3/4 (A, P), G1/2 (T)	MP RA1		s		Adjustment option* allen key (hex. 6), without protective cap
Adjustable range of reduced pressure 10 63 bar (145 910 PSI) 10 100 bar (145 1450 PSI) 10 160 bar (145 2320 PSI)		6 10 16	RS RP L		hand screw, metal hand screw, plastic allen key (hex. 6), with protective cap, sealable (lockwire holes)
10 210 bar (145 3045 PSI)		21	*for	dimensio	ons of adjustment options see datasheet No. 5154

4 A1

② subplate

or manifold side